SHINING ON 2012 - 2013 ANNUAL REPORT





Lighthouse Core Values

Lighthouse Central Florida's Core Values guide how we fulfill our obligations to those we serve, to our donors, our partners and all others who help make our mission possible. These Core Values form the very foundation on which we operate – they drive our strategy and tactics, and shape our approach to service each and every day.

Dignity and Empowerment are inseparable. We believe that dignity is essential to one's ability to live an active and fulfilling life. With that recognition, we remain committed to empowering individuals and families so that they have access to the essential basics of life – education, healthcare, housing, employment, and self-determination.

Diversity and Inclusion are two halves of a whole. Diversity embraces a wide range of abilities, perspectives, and experiences to achieve greater insight in planning, problem solving, and service. These benefits are left unattained without the spirit of inclusion. The fulfillment of our mission demands our unbending commitment to both.

Leadership and Synergy work hand-in-hand to move Lighthouse forward. Leadership is a valuable asset - our treasure - at Lighthouse and synergy is the energy in which those assets are enabled to work at full efficiency and effectiveness. Through synergy, we identify, refine, and utilize that treasure to benefit the Central Florida community.

When **Excellence and Innovation** work together they result in effective solutions for potential barriers to success. These values work together to achieve results, even when faced with limited resources. Excellence and innovation drive Lighthouse to new approaches, techniques, and optimal results.

Stewardship and Enterprise are the backbone of any sustainable nonprofit and social enterprise. Every aspect of Lighthouse's operations must embody these values. Our commitment to both affords the opportunity to continue our efforts today, while better assuring our ability to continue teaching, supporting, employing and empowering individuals and families into and through the future.

Letter from the President and CEO

Dear Friends,

Aristotle said, "Hope is a waking dream." Lighthouse is evidence that Central Floridians living with blindness and impaired sight are fulfilling their hopes to be successful, productive, and fully engaged in their community with friends and family. Our organization's mission, "Charting a Course for Living, Learning, and Earning with Vision Loss," enables our clients to not only be hopeful but also useful, which Helen Keller referred to as perhaps man's greatest joy.

The third leg of this course, "earning", remains a challenge for the majority of working age adults who are blind or severely visually impaired. The worst general population unemployment rate in US history was 23.6% in 1932. As bad as it was, it only lasted on year and affected about one in four adults. Today seven out of ten adults who are blind or visually impaired are unemployed. Shocking as that is, it has been that way for decades.

While there is a lot we still do not fully understand or are yet capable of addressing about this unacceptable situation, what we do know is that people who are blind as a disability group enjoy one of the highest rates of education and, in combination with professional vision rehabilitation and accessible technology, competitive meaningful careers are possible.

Armed with this knowledge, Lighthouse Central Florida stakeholders set about creating a nonprofit company staffed primarly by people who are blind and visually impaired. Following several years of research and development, Lighthouse Works (LW) was born. Now beginning its second year of operations, we have a growing commercial contact (call) center with highly skilled customer service agents who are blind or have low vision, providing state-of-the-art business solutions for a variety of very satisfied paying customers. We also provide sourcing and fulfillment services. So far this year, LW has packaged and shipped \$2.7 million worth of medical products that make up the Combat Lifesaver Kit for the Department of Defense. LW currently employs about 30 amazing and talented people, 22 of whom are blind or visually impaired. These business lines generate net revenue to support the vision rehabilitation services providing by Lighthouse.

This is only the beginning. The coming fiscal year looks even brighter, filled with new and growing business opportunities. Thanks to a \$900,000 CDBG (Community Development Block Grant) award from Orange County and a \$300,000 CDBG award from the City of Orlando we will have a larger and more appropriate facility with a warehouse located at 2500 Kunze Avenue in the SODO area of Orlando – please watch for information about the grand opening of our new digs sometime in early summer.

By 2020, our goal is that Lighthouse Works will employ at least 375 people with blindness and severe vision impairment, have annual gross revenues of at least \$15.5 million, and generate at least \$2 million in net revenues annually to be reinvested in vision rehabilitation for Central Floridians.

That brings us full circle; back to training the blind workforce who will not only support Lighthouse Works business efforts but those of the broader Central Florida community. The Lighthouse Works' circle of wins is the embodiment of what Helen Keller meant when she asserted, "Many persons have the wrong idea of what constitutes true happiness. It is not attained through self-gratification but through fidelity to a worthy purpose." We invite you to read a few more of the success stories shared here – the impact you have contributed to. Thank you for joining us in the pursuit of our worthy purpose and for helping us bring our vision for sight impaired Central Floridians full circle.

Lee Nasehi, President and CEO

Lighthouse Central Florida - Lighthouse Works!



LIGHTHOUSE CENTRAL FLORIDA

HANNAH

Hannah is a beautiful little girl born with a primary eye condition called septo-optic dysplasia, which is characterized by underdeveloped optic nerves and hormonal deficiencies. As a result, Hannah is completely blind, with no hope of sight restoration.

Knowing that Hannah would have to learn how to adapt to a life without sight, her mother registered her for Early Intervention (EI) services at Lighthouse. Hannah is always eager to learn, play, and share with her EI Mentor and her peers in the program. One of Hannah's challenges is to learn adaptive ways to acquire daily living skills and achieve academic success. Doing this will help her maintain an age-appropriate learning pace so that she can keep up with her sighted friends.

Hannah is learning how to move around her home independently and safely. She's learning to match and identify textures and developing Braille recognition skills. She is also applying her hearing to identify people and objects and shows a great capacity for memorizing these trained skills. Hannah has great support from her family, who incorporate many of these skills into her daily routines. Her mother is taking an online Braille course as well and reads with Hannah daily.

With loving, supportive parents and Lighthouse's EI services in her corner, Hannah has a bright future ahead of her.

Did you know that...

Approximately 80 percent of early learning takes place through vision.

and...

There are approximately 59,000 children who are legally blind in the U.S.

(Source: American Foundation for the Blind)



Nathan is an affectionate little boy who captures the hearts of everyone he meets. His attentive and self-directing attitude is aiding his success in Lighthouse's Early Intervention (EI) program.

Nathan's developmental growth is at risk due to being born with oculotaneous albinism and nystagmus. Working with a Lighthouse EI Mentor, Nathan is on course to reach the age-appropriate benchmarks he will need to achieve major developmental milestones, like starting school. He has shown consistent improvement in reaching for objects close to him and in matching shapes. A pleasant and unexpected bonus was the discovery of his talent for language acquisition, receptively and expressively, in both English and in Spanish.

Nathan is showing steady and encouraging improvement. Despite his visual impairments, he is thriving and on track to achieve a happy, independent, and fulfilling life.

"With the help the EI program has provided my son, I can see him doing better in his development which will grow into his future in school. It has helped him to do things a normal child can do without having any developmental issues. I thank God every day for putting Lighthouse in our lives because if it was not for them and their wonderful programs I don't know where my son would be with his development."





QUAVIS

Success comes in many different forms. For one of Lighthouse's recent Transition students, Quavis, success was learning how to do things on his own despite vision loss caused by a traumatic brain injury. Quavis had several needs when he enrolled in the program. Since enrolling, he has learned how to perform everyday tasks that are often taken for granted, such as keeping track of his own belongings, cleaning up after himself, and preparing his own meals.

Quavis has also learned how to advocate for himself by asking for assistance during different activities or tasks, and to use assistive devices to help him in the kitchen or other areas relating to independent living. Now that Quavis has completed the program, he is able to do things for himself and is eager to help others as well. This past summer Quavis gained valuable work experience at Goodwill Industries. There, he fulfilled duties assigned to him, assisted others in various responsibilities, prepared his own snacks, and completed his own timesheet. Hard work in Lighthouse's Transition program has equipped Quavis with skills he can build upon as he looks to the future.



Did you know that...

In the last five years 80% of graduating Transition program students have successfully moved on to higher education or have obtained employment while independently living on their own.





LIGHTHOUSE CENTRAL FLORIDA

BILL

Guerllmo "Bill" Baez has lived and worked in the Orlando area for twenty years. As a father of six children, he loves his family, his cars, and his motorcycles. A few years ago, Bill rapidly lost his vision due to diabetic retinopathy – an irreversible condition of blindness caused by severe diabetes – leaving him unable to work, support his family, and enjoy the simple things in life he had grown accustomed to.

"Losing my vision was the hardest thing to adapt to especially when it came to providing for my family. I worried how my family would survive."

Despite this personal catastrophe, Bill was determined to work hard and take back control of his life and the fate of his family. With the help of his iPhone's voice recognition application (Suri), he discovered Lighthouse's Independent Living Skills (ILS) class and registered immediately.

Bill found that although he had lost his vision, he didn't have to lose the quality and enjoyment of his life. He learned techniques to help him manage his daily responsibilities: caring for his children, preparing meals, and performing basic household chores. Lighthouse's ILS class not only created opportunities he never believed possible, the program also introduced him to the many other services available to him, such as Access Technology training, iDevice training, and Braille instruction.

Armed with new skills and restored confidence, Bill is planning his return to employment and is able to resume his interest in cars and motorcycles. Most importantly, he is capable of contributing to his household and enjoying his family.

"Losing my vision was the hardest thing to adapt to especially when it came to providing for my family. I worried how my family would survive."

- Bill Biaz



left eye, everything changed. Losing vision in both eyes due to retinal detachments left her legally blind and unable to continue the life she had known for more than 40 years.

Initially, I was depressed and mourned the loss of my vision." said Wendy. "However, I have a fighting spirit and I didn't allow myself much time to mourn before I started looking for answers."

She desperately sought to regain her independence and the active life she loved so much. She contacted the Division of Blind Services and they introduced her to Lighthouse and the many services available to her.

"Through Lighthouse, I found Wendy again," she exclaimed. "I regained my confidence and found the road back toward my goals of finishing my psychology degree, going back to work and just being me again."

Wendy participated in Access Technology and iDevice training to learn how to use adaptive technology for computers and mobile devices – a skill she needed in order to return to work and school. She also surprised herself by learning the fundamentals of braille, which has become a new passion of hers. By acquiring new, critical skills, Wendy has reawakened dreams thought destroyed by progressive vision loss.

"As an adult, the risk of being blind was furthest from my mind and I cannot imagine where I would be if it weren't for the special people and services of Lighthouse."

Did you know that...

Seven out of ten working-age blind/visually impaired Americans are unemployed

and...

Women are more likely than men to suffer from vision loss or blindness.

(Source: National Federation of the Blind)



CALVIN

Calvin is a loving husband and father who used to spend his days supporting his family, playing with his children, and enjoying the new home he had built for them. Calvin worked hard managing a construction tool store by day and driving a FedEx transport truck in the evenings. Calvin deeply believed that his dedication to work and family was their lifeline. This would all change for Calvin and his family within a 6-month period. During this short span, he rapidly lost vision in both eyes due to retinal detachment caused by diabetes. Despite surgeries to save his vision, Calvin faced the reality that he would no longer see. Everything he had worked hard to protect was now threatened.

"This was devastating to me and my family. Everything went down the drain with my blindness as I had to quit both my jobs. We needed to sell our home because we could no longer afford it and my family fell into a depression wondering how we would survive. I felt that my family was out there on their own and alone."

Calvin and his immediate family moved to Connecticut to receive help from family members. With this support he was able to enroll in an Independent Living Skills (ILS) class. Taking ILS helped restore a bit of his confidence and nourished his hope of moving his family back to Florida. After some time Calvin and his family returned to Florida. With the help of the Division of Blind Services, Calvin found Lighthouse and quickly engaged in the Access Technology training and Ability to Market programs. He soon discovered new abilities and he began planning his return to the workforce. He was eager to get back to taking care of his family.



Calvin excelled in the curriculum and was ultimately offered a job as a customer service representative in Lighthouse's subsidiary nonprofit business enterprise – Lighthouse Works. Today, Calvin has regained his identity as a husband and a father providing for his family. His children have learned valuable lessons through this process – to never give up in the face of adversity, to always believe in themselves, and to find faith and strength in family.

Calvin was named Lighthouse Central Florida's Employee of the Year for 2013, which puts him in the running for the National Industries for the Blind (NIB) Employee of the Year. Along with the other employees of Lighthouse Works, Calvin's hard work creates revenue to help fund many of the services that helped him get where he is today – fulfilling the cycle of teaching, supporting, empowering and employing people living beyond the restrictions once promised by vision loss.

Did you know that...

The Lighthouse Works Call Center migrated to a virtual platform that will open the doors to "at home" agents.

and...

The Lighthouse Works Call Center is currently participating with four other agencies within the National Industries for the Blind to service a global quality monitoring program.



Lighthouse Central Florida had the privilege of hosting and benefiting from many unique and exciting events this past year leading to many success stories and a lasting impact in the Central Florida community.

To kick off an extremely vibrant year, Lighthouse Central Florida was the beneficiary of the Davey Johnson Celebrity Golf Invitational. This powerhouse event was wildly successful and helped to fund 31 children and their families in Lighthouse Central Florida's Early Intervention program for one year. These resources helped three children transition into mainstream kindergartens, one child transition into private kindergarten, one child transition into Princeton Elementary School's Visually Impaired classroom, and helped four children transition into special education programs.

To make 2013 even more special, Lighthouse Central Florida established its first Young Executive Committee. In April, this diverse group of talented, motivated young professionals hosted a first time event named Party in the Park; Light up the Night for Sight. This event helped to grow Lighthouse Central Florida's Early Intervention program even more by helping to provide Lighthouse the opportunity to serve four more children and their families for one year.

If one new committee to support Lighthouse Central Florida's mission and initiatives was not enough, Lighthouse had the privilege to welcome a devoted and clever group of women named Women with a Vision in 2013. Lead by Lighthouse Central Florida's Chairperson of the Board, Susan Johnson, this inspiring group of women introduced Fabulous Fashion with a Focus (now SPREE) to the Central Florida community. This event, a designer pop – up consignment shop, helped Lighthouse Central Florida's Early Intervention program **provide** services for five new children while also supporting many essential portions of this program, such as family small groups, festivals, and educational field trips.









The successes made possible by loyal Lighthouse Central Florida supporters and donors were truly brought into the spotlight at the annual Eye – Opener Breakfast. The 2013 Eye – Opener showcased Lighthouse Works, a business extension of Lighthouse Central Florida. Lighthouse Works is an employer providing job opportunities in services and light manufacturing industries for people who are blind or visually impaired. Brimming with heartfelt testimonials and inspiration, the Eye – Opener Breakfast helped to solidify future growth of both Lighthouse Works and Lighthouse Central Florida.

As the year came to an end Lighthouse Central Florida had the pleasure of reviving the annual Sight & Sole Walk to host it for the 25th time. This annual family friendly and electrifying morning event brought together teams from local companies, schools, families, and organization team members all to support the essential programs offered at Lighthouse Central Florida. After the six week fundraising period came to an end, it was magnificent to bask in the light of a year full of wins.



Client Statistics




165

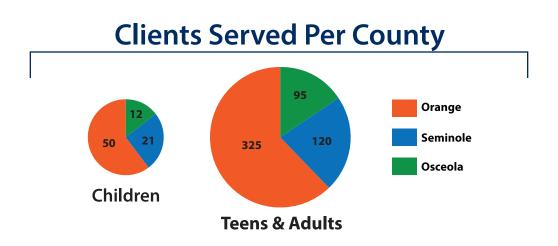
83

Vocational Rehabilitation

Supported Employment

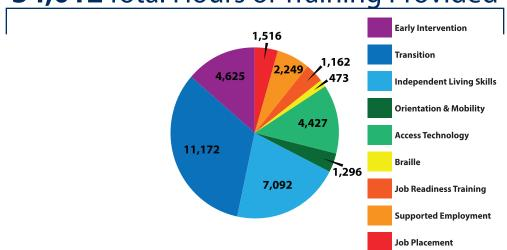
Job Placement







34,012 Total Hours of Training Provided





Major Donors

Individuals

\$10,000 and above

Anonymous Ann Cavanaugh Jackie & Dan Devine JoEllen & Thomas Ross

\$5,000 - \$9,999

Charles Bailes Joe Sleiman Kathy Hutchings Paul Missigman Patricia Devine Susan & David Johnson Jon Monett Dr. Andrew & Anne Marie Taussig Ignet Donahue Dr. John & Katie Lehr Maurice Povich Mike Whiting Edward Gelin Julia & Justin Mallis Bruce Quinn Timothy Young

\$1,000 - \$4,999

Roberta Bainum Dr. Preston & Christine Richmond Richard English Robet Lacey Dr. Chris & Donna Esbensen Chris Baker John Louizos Marian & Stephen Salley Valerie & James Shapiro Harolyn Cardozo Dr. Konrad & Pamela Filutowski Pamela & William Maroon Pati & Nolan Carter Susan Finnegan Reba Mazak Larry Shores Mead Chasky Nikki & Scott Gokey Andrew McCarthy Christopher Skambis Nancy & Patrick Clifford William Grafton Rebecca & Blaine Sweatt George McEver I.P. Griffin Kevin Davidson Cathy & Jeff McFadden Debra & Thomas Tschopp Joseph Deiter Margo & Steven Hamel Terrie & Joe Mitchell Robert Washington Louise & I. Richard Weiner Tom Dever Mr. and Mrs. Wayne Helsby Mari & James Moye William Dillard Maura & Ben Weiner Dupree & Alex Hull Lee & Mehrdad Nasehi Dr. Susan Driscoll Dr. Hall & Elizabeth Whitworth Paul Jessen Stacy O'Brien

\$500 - \$999

Amanda Allen Ruth Kazeck Winifred Eis Sanford Shuggart Jennifer & Kevin Bowler Katherine & Thomas Snow Peggy English James Kimsey Ion Breth Adam LaRoche Rafael Soriano Kathryn Ennis Joan L. Buchanan Orlando Evora Beverly & Roy Lassiter Mary St. Pierre Gail Burr Joseph Geber Laura & Ben Subin Anthony Najem Annamarie & James Campisi David Goggin Dennis Nolte Andy Sutter Linda & Roger Chapin Katherine & Patrick Hand Stephen Petosa Nancy Urbach Phillip Dean Charlotte Hattaway Richard Pilhorn John Vogt Chris DeGrace Ernest O. Houseman Jr. Parbatee Prashad J Wall Ingrid & Ben Dodd Meg & Paul Prewitt Terry & Jim Whaples Doug Huhn Jane & Phil Easterling Judy & Paul Ihrig Lois M. Robertson David Eckstein Jimmy Jones Donna Sacca-Law

Sara & Bill Segal

Bequests

Dorothy H. Gillies

Paula & H.L. Eidel

Virginia Kane

Corporate, Civic, Church

\$10,000 and above

The Cohen Law Firm

\$5,000 - \$9,999

20/20 Eyeglass Superstore, Inc. BB&T

\$1,000 - \$4,999

Animal Eye Associates
Averett Warmus Durkee
BankFIRST
BankUnited
Bouchard Insurance
Bright House Networks LLC

\$500 - \$999

Central Florida Retina Greenberg Traurig, P.A.

In-Kind

4Rivers
ABC Fine Wine & Spirits
Central Florida Retina
Chapman Studios

Grants

A Friend's Foundation Trust
City of Altamonte Springs
City of Orlando, District 6
Darden Restaurants Foundation
Dr. Harry J. Heeb Foundation
Edward E. Haddock Jr. FamilyFoundation
Elinor and Tw Miller Foundation
Freedom of Mobility Foundation
Harry P. Leu Foundation

Florida Hospital Medical Center Morgan & Morgan

DePrince, Race & Zollo, Inc.
Diocese of Orlando
Ernst & Young LLP
Fleming Agency
Follett
Lerner Enterprises

Regions Bank

Fresh Point Red's Marke Hawkers La Femme Du Fromage Pearson's Catering

Hill-Morris Foundation

Hoke Maroon Foundation
Joseph G. Markoly Foundation
Margaret McCartney & R. ParksWilliams Foundation
Paul and Sandy EdgerleyCharitable Trust Fund
The Able Trust
The Bond Foundation, Inc.
The Chesley G. Magruder-

Foundation, Inc.

Florida Distributing Company Florida Emergency Physicians

Retina Macula Specialists Robert P. Saltsman, P.A. SunTrust Visual Health and Learning Center Inc. Wilson Tavern

Schenck Properties

Primo
Publix
Starbucks
The Fresh Market
Tolla's Italian

The John R. Gurtler and Ruth W.Gurtler Foundation
The Martin Andersen-GraciaAndersen Foundation
Tom & Kim Ruggie Foundation
Warren & Augusta Hume Foundation
William and Helen ThomasCharitable Trust
William C. Demetree, Jr.Foundation, Inc.



Thank you for your support!

Summary of Financial Data

Florida Department of Education \$2,076,813 \$2,076,813 \$2,076,813 \$2,076,813 \$2,076,813 \$2,076,813 \$2,076,813 \$2,076,813 \$2,076,813 \$2,076,813 \$2,076,813 \$2,0778 \$2,078 \$3,0778 \$2,078 \$3,0778 \$2,078 \$3,0778 \$2,078 \$3,0778 \$2,078 \$3,0778 \$2,078 \$3,0778 \$2,078 \$3,078 \$2,078 \$3,078 \$2,078 \$3,078 \$2,078 \$3,078 \$2,078 \$3,078			2011-12	2012-13	
Local government grants	Payanua and Other Comment	Florida Department of Education	\$2,168.011	\$2.076.813	
Foundations United Way 20,989 39,025 United Way 20,98175 35,143 Contributions 567,210 256,148 Fund Raising 18,479 185,953 Client Fees and Contracts 20,813 18,515 Investment Income 248,576 139,833 Lighthouse Works! 51,938 2,858,317 TOTAL REVENUES & OTHER SUPPORT 3,418,468 5,842,609 TOTAL REVENUES & OTHER SUPPORT 3,418,468 5,842,609 Children and Family Services 48,644 430,861 Lighthouse Works! 11,855 3,056,229 Total Program Services 456,248 430,861 Lighthouse Works! 151,855 3,056,229 Total Program Services 3,210,034 3,017,196 Supporting Services Management and general 150,578 117,116 Fund Raising 310,176 328,524 Total Supporting Services 466,754 445,640 TOTAL EXPENSES 3,676,788 5,828,392 CHANGE IN NET ASSETS (258,320) 14,217 Beginning Net Assets 4,038,808 3,780,488 ENDING NET ASSETS (258,320) 14,217 Beginning Net Assets 4,038,808 3,780,488 ENDING NET ASSETS 2,467,323 2,549,841 Inventment 10,400 Free Event Proposition Services 18,000 14,967,866 Inventment 15,341,500 1,496,786 Inventment 15,341,500 Inventment 15,3	kevenue and Omer Juppon				
United Way - Designations 29,175 35,143 Contributions 567,210 256,148 Fund Raising 18,479 185,953 Client Fees and Contracts 20,813 18,515 Investment Income 248,576 139,833 Lighthouse Works! 51,938 2,858,317 TOTAL REVENUES & OTHER SUPPORT 3,418,468 5,842,609 Expenses Program Services: Adult and Family Services 948,443 872,823 Employment Services 948,443 872,823 Employment Services 1,1290,388 1,022,839 Children and Family Services 948,443 872,823 Employment Services 15,14,855 3,035,229 Total Program Services 3,110,034 3,017,196 Supporting Services 3,110,034 3,017,196 Supporting Services 3,110,034 3,017,196 Supporting Services 466,754 445,640 Total Supporting Services 466,754 445,640 TOTAL EXPENSES 3,676,788 5,828,392 CHANGE IN NET ASSETS (258,320) 1,4217 Beginning Net Assets 4,038,808 3,780,488 ENDING NET ASSETS 1,334,150 1,496,786 Grant and other receivables 38,664 598,841 Prepaid Expenses 1,344,150 1,496,786 Grant and other receivables 38,664 598,841 Prepaid Expenses 2,467,323 2,549,346 Other Assets Land, Building & Equipment (Net) 2,073,784 2,196,531 Unamorized Costs 4,427 3,377 Deposits 18,000 129,287 Total Current Assets 2,467,323 2,549,367 Current Liabilities 1,086 127,404 Accrued expenses 163,346 181,671 Current Liabilities 4,260,346 83,399 Long-Term Liabilities 595,932 572,657 Total Current Liabilities 783,746 906,954 Net Assets Unrestricted 3,780,488 3,760,766 Restricted 9,4089 33,399					
United Way - Designations					
Contributions					
Fund Raising 18,479 185,953 Client Fees and Contracts 20,813 18,515 Investment Income 248,576 139,833 Lighthouse Works 51,938 22,858,317 TOTAL REVENUES & OTHER SUPPORT 3,418,468 5,842,609					
Client Fees and Contracts					
Investment Income				185,953	
Investment Income		Client Fees and Contracts	20,813	18,515	
Lighthouse Works		Investment Income	248.576	139.833	
TOTAL REVENUES & OTHER SUPPORT 3,418,468 5,842,609					
Adult and Family Services Children and Family Services Services Services Services Services Services Services Supporting Services Management and general Fund Raising Total Program Services Management and general Fund Raising Total Supporting Services Management and general Fund Raising Total Supporting Services Management And General Fund Raising Adelticate Total Supporting Services Management Adelticate Medicate M					
Adult and Family Services Children and Family Services Services Higher Services Hanagement and general Fund Raising Hord Services Hord Services Hanagement and general Fund Raising Hord Services Higher Servi					
Children and Family Services 948,443 872,823 Employment Services 456,348 430,861 Lighthouse Worksl 514,855 3,056,229 Total Program Services 3,210,034 3,017,196 Supporting Services	xpenses		1 200 200	1 022 020	
Employment Services	•				
Lighthouse Worksl Total Program Services Wanagement and general Fund Raising Fund R		Children and Family Services	948,443	872,823	
Total Program Services 3,210,034 3,017,196 Supporting Services Management and general 150,578 117,116 232,8524 Total Supporting Services 466,754 445,640 TOTAL EXPENSES 3,676,788 5,828,392		Employment Services	456,348	430,861	
Total Program Services 3,210,034 3,017,196 Supporting Services Management and general 150,578 117,116 232,8524 Total Supporting Services 466,754 445,640 TOTAL EXPENSES 3,676,788 5,828,392					
Supporting Services Management and general 150,578 117,116 Fund Raising 316,176 328,524 Total Supporting Services 466,754 445,640 TOTAL EXPENSES 3,676,788 5,828,392 Segment of the property of th					
Management and general Fund Raising Fund Raising Fund Raising 316,176 328,524 Total Supporting Services 466,754 445,640 TOTAL EXPENSES 3,676,788 5,828,392 CHANGE IN NET ASSETS (258,320) 14,217 Beginning Net Assets 4,038,808 3,780,488 ENDING NET ASSETS 3,780,488 3,794,705 Assets Cash and cash equivalents 1,534,150 1,496,786 Grant and other receivables 386,664 598,841 Prepaid Expenses 4,344 Inventory 7,026 6,881 Total Current Assets 2,467,323 2,549,364 Other Assets Land, Building & Equipment (Net) Unamortized Costs 18,700 129,287 Total Other Assets 2,096,911 2,152,295 TOTAL ASSETS 4,564,234 4,938,676 Current Liabilities Accounts payable Accrued expenses 163,346 181,671 Current maturity of long-term debt 23,382 2,5222 Total Current Liabilities Accounter millions Current Liabilities Accounter payable 1,086 127,404 Accrued expenses 163,346 181,671 Current Liabilities Accounter payable 1,086 127,404 Accrued expenses 163,346 181,671 Current Liabilities 783,746 906,954 Net Assets Unrestricted 3,780,488 3,760,766 Restricted 94,089 33,939			5/2 I V/VJT	3,017,130	
Fund Raising Total Supporting Services Total Supporting Services Total Supporting Services Total Supporting Services 3,676,788 5,828,392 CHANGE IN NET ASSETS Beginning Net Assets EnDING NET ASSETS Total Current Assets Cash and cash equivalents Investments Investments Investments Investments Inventory Total Current Assets Land, Building & Equipment (Net) Invamortized Costs Land, Building & Equipment (Net) Inamortized Costs Total Other Assets Land, Building & Equipment (Net) Total Other Assets Inventory Total Other Assets Land, Building & Equipment (Net) Inventory Total Other Assets Land, Building & Equipment (Net) Interval In			150 570	117116	
Total Supporting Services 3,676,788 5,828,392 CHANGE IN NET ASSETS (258,320) 14,217 Beginning Net Assets 4,038,808 3,780,488 ENDING NET ASSETS 3,780,488 3,794,705 ASSEIS Current Assets Cash and cash equivalents 539,483 442,512 Investments 1,534,150 1,496,786 Grant and other receivables 386,664 598,841 Prepaid Expenses 4,344 Inventory 7,026 6,881 Total Current Assets 2,467,323 2,549,364 Other Assets Land, Building & Equipment (Net) 2,073,784 2,019,631 Unamortized Costs 4,427 3,377 Deposits 18,700 129,287 Total Other Assets 2,096,911 2,152,295 TOTAL ASSETS 4,564,234 4,938,676 Current Liabilities Accounts payable 1,086 127,404 Accrued expenses 163,346 181,671 Current maturity of long-term debt 23,382 25,222 Total Current Liabilities 187,814 334,297 Long-Term Liabilities 595,932 572,657 Total Liabilities 783,746 906,954 Net Assets Unrestricted 3,780,488 3,760,766 Restricted 94,089 33,939			•		
CHANGE IN NET ASSETS Beginning Net Assets LOTAL EXPENSES CUrrent Assets Cash and cash equivalents Investments Investments Investments Investments Inventory Inventory Investment Inventory In					
CHANGE IN NET ASSETS Beginning Net Assets ENDING NET ASSETS Current Assets Cash and cash equivalents Investments Investments Investments Inventory Inventor			•	445,640	
Beginning Net Assets		TOTAL EXPENSES	3,676,788	5,828,392	
Beginning Net Assets					
Assets Current Assets Cash and cash equivalents Investments Inventory				14,217	
Current Assets		Beginning Net Assets	4,038,808	3,780,488	
Cash and cash equivalents 539,483 442,512 Investments 1,534,150 1,496,786 Grant and other receivables 386,664 598,841 Prepaid Expenses 4,344 Inventory 7,026 6,881 Total Current Assets 2,467,323 2,549,364 Other Assets Land, Building & Equipment (Net) 2,073,784 2,019,631 Unamortized Costs 4,427 3,377 Deposits 18,700 129,287 Total Other Assets 2,096,911 2,152,295 TOTAL ASSETS 4,564,234 4,938,676 Current Liabilities Accounts payable 1,086 127,404 Accrued expenses 163,346 181,671 Current maturity of long-term debt 23,382 25,222 Total Current Liabilities 187,814 3344,297 Long-Term Liabilities 783,746 906,954 Net Assets Unrestricted 3,780,488 3,760,766 Restricted 94,089 33,939		ENDING NET ASSETS	3,780,488	3,794,705	
Cash and cash equivalents					
Cash and cash equivalents 539,483	Assets				
Grant and other receivables 386,664 599,841 Prepaid Expenses 4,344 Inventory 7,026 6,881 Total Current Assets 2,467,323 2,549,364 Other Assets 2,467,323 2,549,364 Other Assets 2,073,784 2,019,631 Unamortized Costs 4,427 3,377 Deposits 18,700 129,287 Total Other Assets 2,096,911 2,152,295 TOTAL ASSETS 4,564,234 4,938,676 Current Liabilities Accounts payable 1,086 127,404 Accrued expenses 163,346 181,671 Current maturity of long-term debt 23,382 25,222 Total Current Liabilities 187,814 334,297 Long-Term Liabilities 595,932 572,657 Total Liabilities 783,746 906,954 Net Assets Unrestricted 3,780,488 3,760,766 Restricted 94,089 33,939		Cash and cash equivalents	539,483	442,512	
Grant and other receivables 788,841 Prepaid Expenses 4,344 Inventory 7,026 6,881 Total Current Assets 2,467,323 2,549,364 Other Assets 2,467,323 2,549,364 Other Assets 2,467,323 2,549,364 Other Assets 2,073,784 2,019,631 Unamortized Costs 4,427 3,377 Deposits 18,700 129,287 Total Other Assets 2,096,911 2,152,295 TOTAL ASSETS 4,564,234 4,938,676 Current Liabilities Accounts payable 1,086 127,404 Accrued expenses 163,346 181,671 Current maturity of long-term debt 23,382 25,222 Total Current Liabilities 187,814 334,297 Long-Term Liabilities 595,932 572,657 Total Liabilities 783,746 906,954 Net Assets Unrestricted 3,780,488 3,760,766 Restricted 94,089 33,939		Investments	1,534,150	1,496,786	
Prepaid Expenses 4,344 Inventory 7,026 6,881 Total Current Assets 2,467,323 2,549,364 Other Assets Land, Building & Equipment (Net) 2,073,784 2,019,631 Unamortized Costs 4,427 3,377 Deposits 18,700 129,287 Total Other Assets 2,096,911 2,152,295 TOTAL ASSETS 4,564,234 4,938,676 Current Liabilities Accounts payable 1,086 127,404 Accounts payable 163,346 181,671 Current maturity of long-term debt 23,382 25,222 Total Current Liabilities 187,814 334,297 Long-Term Liabilities 595,932 572,657 Total Liabilities 783,746 906,954 Net Assets Unrestricted 3,780,488 3,760,766 Restricted 94,089 33,939		Grant and other receivables			
Inventory			300,001		
Total Current Assets 2,467,323 2,549,364 Other Assets Land, Building & Equipment (Net) 2,073,784 2,019,631 Unamortized Costs 4,427 3,377 Deposits 18,700 129,287 Total Other Assets 2,096,911 2,152,295 TOTAL ASSETS 4,564,234 4,938,676 Current Liabilities Accounts payable 1,086 127,404 Accrued expenses 163,346 181,671 Current maturity of long-term debt 23,382 25,222 Total Current Liabilities 187,814 334,297 Long-Term Liabilities 595,932 572,657 Total Liabilities 783,746 906,954 Net Assets Unrestricted 3,780,488 3,760,766 Restricted 94,089 33,939			7.026		
Other Assets Land, Building & Equipment (Net) 2,073,784 2,019,631 Unamortized Costs 4,427 3,377 Deposits 18,700 129,287 Total Other Assets 2,096,911 2,152,295 TOTAL ASSETS 4,564,234 4,938,676 Current Liabilities Accounts payable 1,086 127,404 Accrued expenses 163,346 181,671 Current maturity of long-term debt 23,382 25,222 Total Current Liabilities 187,814 334,297 Long-Term Liabilities 187,814 334,297 Long-Term Liabilities 595,932 572,657 Total Liabilities 783,746 906,954 Net Assets Unrestricted 3,780,488 3,760,766 Restricted 94,089 33,939			•	· · · · · · · · · · · · · · · · · · ·	
Land, Building & Equipment (Net) Unamortized Costs Unamortized Costs 4,427 3,377 Deposits 18,700 129,287 Total Other Assets 2,096,911 2,152,295 TOTAL ASSETS 4,564,234 4,938,676 Current Liabilities Accounts payable 1,086 127,404 Accrued expenses 163,346 181,671 Current maturity of long-term debt 23,382 25,222 Total Current Liabilities 187,814 334,297 Long-Term Liabilities 595,932 Long-Term Liabilities 783,746 906,954 Net Assets Unrestricted 3,780,488 3,760,766 Restricted 94,089 33,939		l otal Current Assets	2,467,323	2,549,364	
Unamortized Costs 4,427 3,377 Deposits 18,700 129,287 Total Other Assets 2,096,911 2,152,295 TOTAL ASSETS 4,564,234 4,938,676 Current Liabilities Accounts payable 1,086 127,404 Accrued expenses 163,346 181,671 Current maturity of long-term debt 23,382 25,222 Total Current Liabilities 187,814 334,297 Long-Term Liabilities 595,932 572,657 Total Liabilities 783,746 906,954 Net Assets Unrestricted 3,780,488 3,760,766 Restricted 94,089 33,939			2.072.794	2.010.621	
Deposits					
Total Other Assets TOTAL ASSETS 2,096,911 2,152,295 4,564,234 4,938,676 Current Liabilities Accounts payable Accrued expenses 163,346 181,671 Current maturity of long-term debt 23,382 25,222 Total Current Liabilities 187,814 334,297 Long-Term Liabilities 595,932 572,657 Total Liabilities 783,746 906,954 Net Assets Unrestricted 3,780,488 3,760,766 Restricted 94,089 33,939			4,427	3,3//	
TOTAL ASSETS 4,564,234 4,938,676 Current Liabilities Accounts payable 1,086 127,404 Accrued expenses 163,346 181,671 Current maturity of long-term debt 23,382 25,222 Total Current Liabilities 187,814 334,297 Long-Term Liabilities 595,932 572,657 Total Liabilities 783,746 906,954 Net Assets Unrestricted 3,780,488 3,760,766 Restricted 94,089 33,939					
TOTAL ASSETS 4,564,234 4,938,676 Current Liabilities Accounts payable 1,086 127,404 Accrued expenses 163,346 181,671 Current maturity of long-term debt 23,382 25,222 Total Current Liabilities 187,814 334,297 Long-Term Liabilities 595,932 572,657 Total Liabilities 783,746 906,954 Net Assets Unrestricted 3,780,488 3,760,766 Restricted 94,089 33,939		Total Other Assets	2,096,911	2,152,295	
Accounts payable 1,086 127,404 Accrued expenses 163,346 181,671 Current maturity of long-term debt 23,382 25,222 Total Current Liabilities 187,814 334,297 Long-Term Liabilities 595,932 572,657 Total Liabilities 783,746 906,954 Net Assets Unrestricted 3,780,488 3,760,766 Restricted 94,089 33,939			4,564,234	4,938,676	
Accounts payable 1,086 127,404 Accrued expenses 163,346 181,671 Current maturity of long-term debt 23,382 25,222 Total Current Liabilities 187,814 334,297 Long-Term Liabilities 595,932 572,657 Total Liabilities 783,746 906,954 Net Assets Unrestricted 3,780,488 3,760,766 Restricted 94,089 33,939					
Accrued expenses 163,346 181,671 Current maturity of long-term debt 23,382 25,222 Total Current Liabilities 187,814 334,297 Long-Term Liabilities 595,932 572,657 Total Liabilities 783,746 906,954 Net Assets Unrestricted 3,780,488 3,760,766 Restricted 94,089 33,939					
Current maturity of long-term debt 23,382 25,222 Total Current Liabilities 187,814 334,297 Long-Term Liabilities 595,932 572,657 Total Liabilities 783,746 906,954 Net Assets Unrestricted 3,780,488 3,760,766 Restricted 94,089 33,939			,		
Current maturity of long-term debt 23,382 25,222 Total Current Liabilities 187,814 334,297 Long-Term Liabilities 595,932 572,657 Total Liabilities 783,746 906,954 Net Assets Unrestricted 3,780,488 3,760,766 Restricted 94,089 33,939		Accrued expenses	163,346	181,671	
Total Current Liabilities 187,814 334,297 Long-Term Liabilities 595,932 572,657 Total Liabilities 783,746 906,954 Net Assets Unrestricted 3,780,488 3,760,766 Restricted 94,089 33,939					
Total Liabilities 783,746 906,954 Net Assets Unrestricted 3,780,488 3,760,766 Restricted 94,089 33,939			·	•	
Total Liabilities 783,746 906,954 Net Assets Unrestricted 3,780,488 3,760,766 Restricted 94,089 33,939		Long-Term Liabilities	595,932	572,657	
Unrestricted 3,780,488 3,760,766 Restricted 94,089 33,939			-	· · · · · · · · · · · · · · · · · · ·	
Restricted 94,089 33,939		Net Assets			
Restricted 94,089 33,939		Unrestricted	3,780,488	3,760,766	
· ·		Restricted	94.089		
10tal Net 753et3 97700 1700 1700 1700 1700 1700 1700 170			•	•	
TOTAL LIABILITIES AND NET ASSETS \$4,564,234 4,701,659					



Lighthouse Central Florida

John Lehr, M.D. - Chairman
Susan Johnson - Vice-Chair
Patricia Devine - Secretary
JoEllen Ross - Co-Treasurer
Nancy L. Urbach - Co-Treasurer
Amanda Allen
Jeannie Amendola
Steve Beres
Erika Higgins
Paul N. Ihrig
Paul Jessen
Jeff K. McFadden



Lighthouse Works!

Thomas T. Ross, Esq. - Chairman
Christopher C. Skambis - Vice Chair
David Bridewell - Secretary
Paul Ihrig - Treasurer
Dan Devine
Andrew McCarthy, Esq.
Dennis Nolte
JoEllen Ross
Dwight Sayer

Lighthouse Central Florida

215 East New Hampshire Street • Orlando, FL 32804 (407) 898-2483

www.LighthouseCentralFlorida.org